



CONTENT



01. UnionPay Business Overview



o2. UnionPay QR Code

- Global business overview
- Thailand business overview

03. Other Innovative Businesses

- User Journey: Funds Transfer
- User Journey: Mass Transportation

- UnionPay QRC Acceptance Worldwide
- UnionPay QRC Acceptance in China
- User Journey: C-scan-B Mode
- User Journey: B-scan-C Mode
- National QRC Interoperating UnionPay Standard
- UnionPay Interoperating Local QR Standard
- User Journey: Interoperable QRC
- Interoperability with WeChat QRC
- QR Promotions Worldwide

UnionPay Business Overview

01

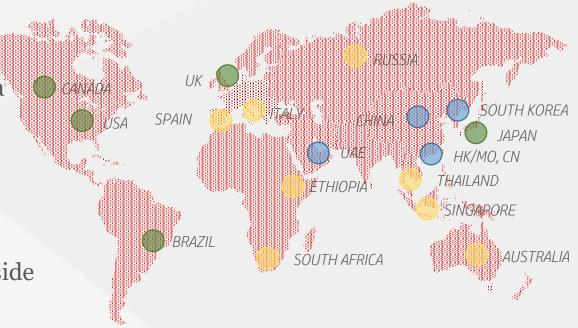
- Global business overview
- Thailand business overview

Global Acceptance



181 countries/regions*

- 25+ million POS merchants in Mainland China
- 880K ATMs in Mainland China
- **2.9** million ATMs globally
- 63.5+ million online & offline merchants outside Mainland China
- Acceptance coverage in Europe, North America and Asia Pacific reached 70%+, 80% and 85%



- 100% MERCHANT COVERAGE (PARTIAL LIST)
- >90% MERCHANT COVERAGE (PARTIAL LIST)
- >70% MERCHANT COVERAGE (PARTIAL LIST)

Card Issuance



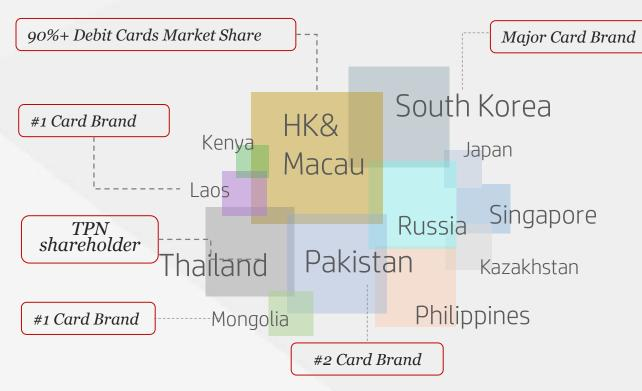








- in 78 countries/regions outside Mainland China
- 1 out of 4 newly issued cards in Asia is branded UnionPay
- 10 special themed card products were launched



Mobile Payment





Digital payment ecology

31+ million virtual cards were issued outside Mainland China

170+ wallet solutions were launched

Huawei Pay NFC & QR Code All-in-One product launched in Singapore, Thailand and Macao









Hong Kong and Macao





Southeast Asia





mBanking





(Singapore)



(Singapore)







Japan, South Korea, and Mongolia



Naver Pay







Woori Card











More global e-wallets

More global e-wallets











Overview of UnionPay's Business in Thailand



Issuing Business

- Started card issuance business since 2009 with Bangkok Bank to launch the first UnionPay Credit Card.
- 9 Strategic issuing partners:























- Started acceptance business since 2006 for both ATM and merchant acceptance, supports all types of payment including POS, E-Commerce, ORC, Contactless
- 14 Strategic acquiring partners:































UnionPay QR Wallet has 5 partnerships that enable scanning of UnionPay QR overseas







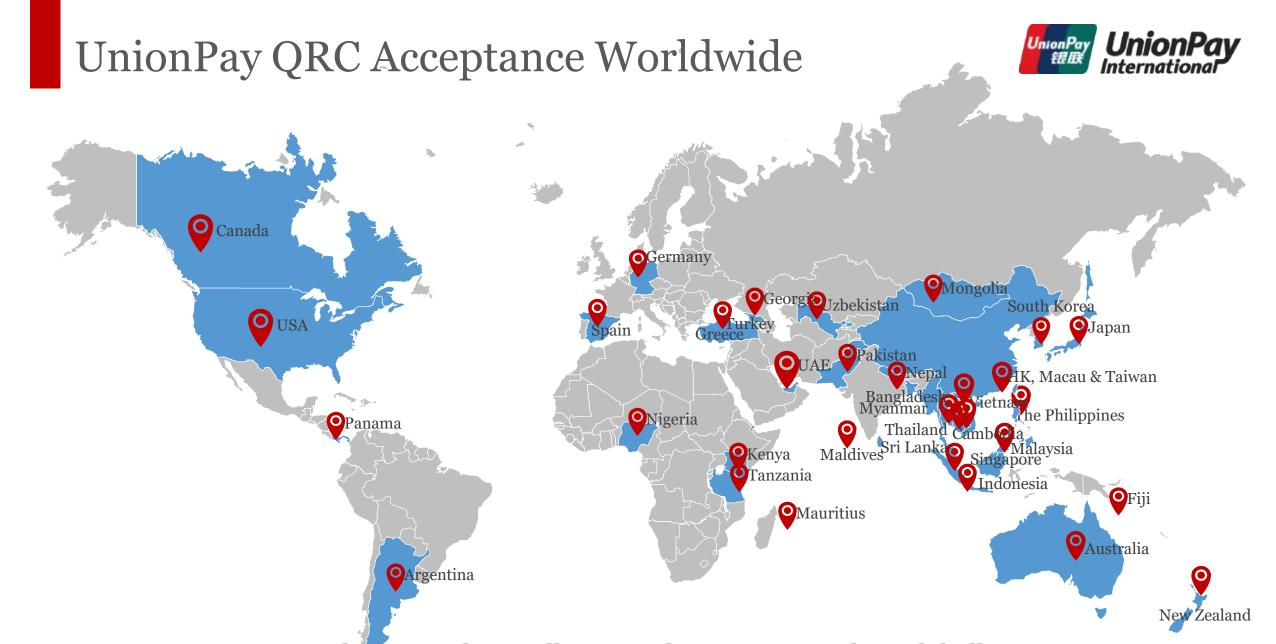




02

UnionPay QR Code Payment

- UnionPay QRC Acceptance Worldwide
- UnionPay QRC Acceptance in China
- User Journey: C-scan-B Mode
- User Journey: B-scan-C Mode
- National QRC Interoperating UnionPay Standard
- UnionPay Interoperating Local QR Standard
- User Journey: Interoperable QRC
- Interoperability with WeChat QRC
- QR Promotions Worldwide

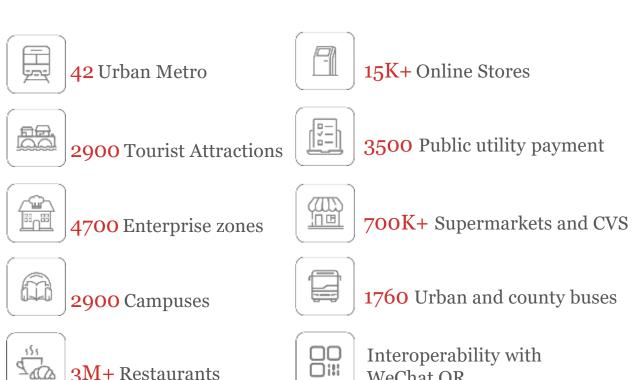


UnionPay QRC is accepted at around 40 million merchants in 47 markets globally.

UnionPay QRC Acceptance in Mainland China



- Over 30 million merchants across Mainland China.
- The **only card scheme** with the regulatory mandate **to clear all cross-border transactions** from foreign accounts.
- ✓ A ubiquitous, open-loop QR acceptance network, supports interoperability with WeChat QR.

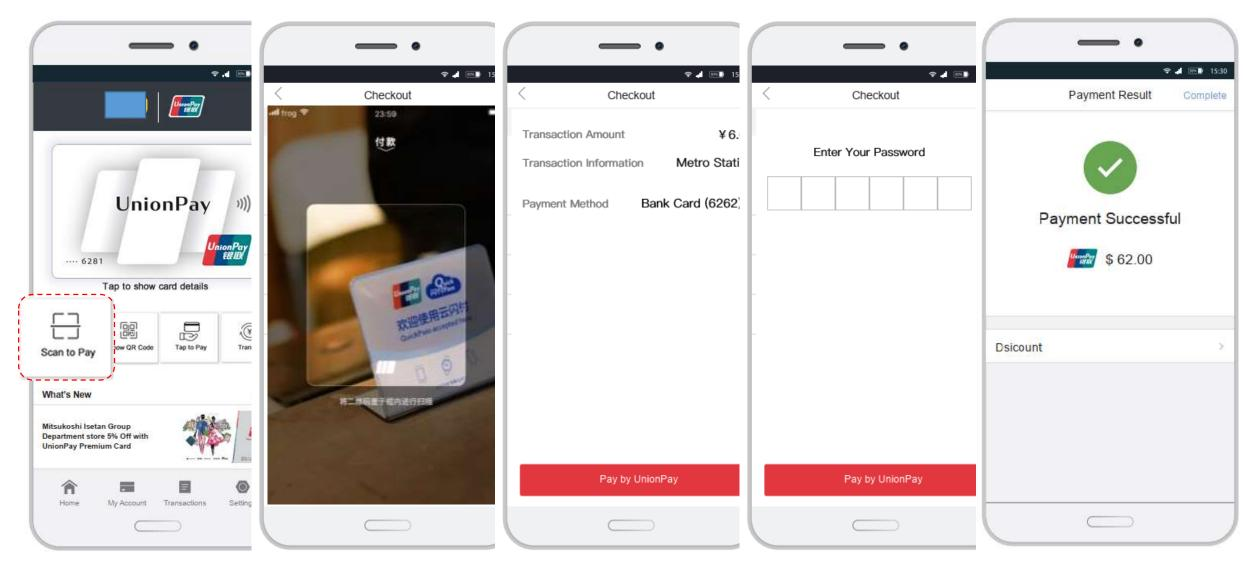


WeChat QR.



User Journey: C-Scan-B Payment Mode





1. Tap on 'Scan to Pay' button. 2. Scan the QR code displayed.

3. Confirm transaction details.

4. Input password.

5. Transaction completed. No OTP required for small ticket purchases.

User Journey: B-Scan-C Payment Mode





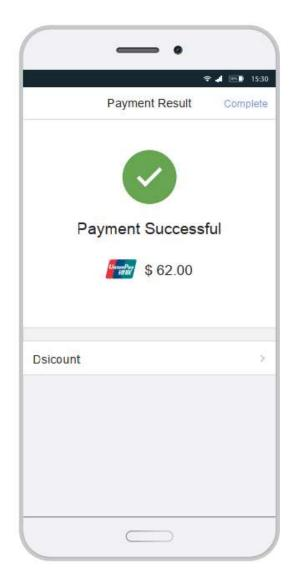
1. Customer chooses the Show QR code button



2. A barcode along with a QR code is displayed on the app.



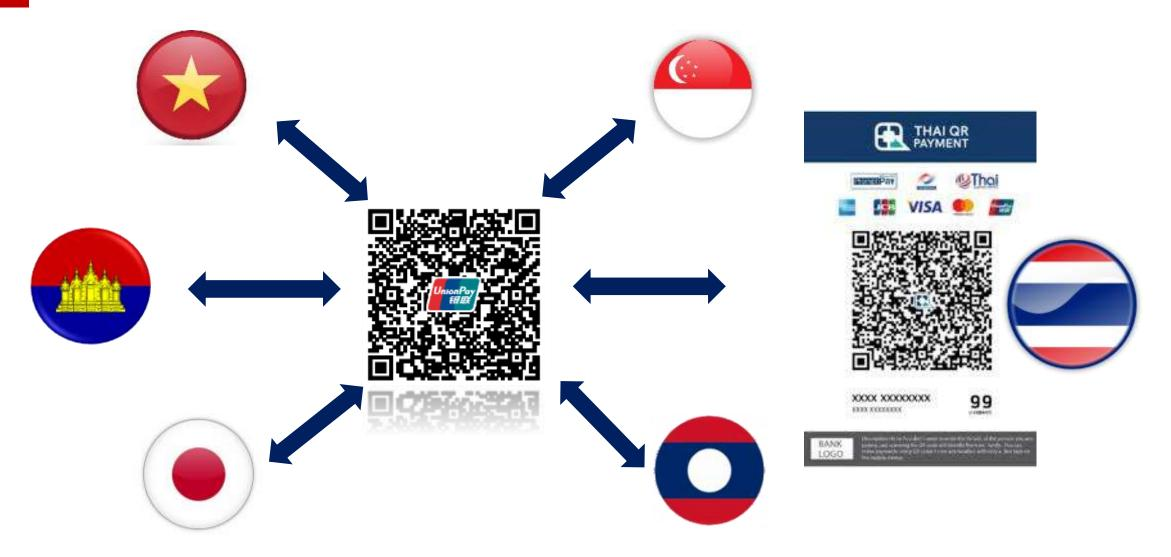
3. Have the bar code or QR Code scanned by cashier or smart box reader.



4. Transaction complete. No passcode required for small purchases.

National QRC Interoperating UnionPay Standard UnionPay





E-wallets enabled with UnionPay QR Code can support scanning of these countries' QR codes.

UnionPay Interoperating Local QR Standard



Adopt Local QR Standard

Challenges

- ✓ Local regulators establish local unified QR standards.
- Dominance from key local QR payment player.











Coming Soon

Acquirer/Merchant:

- ✓ No system development required if working with local switch.
- ✓ No additional work to merchant.
- ✓ No need to replace existing merchant QR Code.
- ✓ No need to put up UnionPay signage in short term to protect user experience.

UnionPay Interoperating Local QR Standard



- UnionPay App can now display the local page based on user's location, and there is an indicator to show users they can scan local QR Code standard for both Lanka QR and ZeroPay.
- UnionPay App and other banking Apps which are connected to the UnionPay App Payment Platform can scan ZeroPay and LankaPay's QR Code to make payments.



User Journey: Interoperable QRC













1. Scan local standard QR code.

2. Input transaction amount (optional) and confirm the detail.

3. Select payment card.

4. Input password.

5. Transaction completed. No OTP required for small ticket purchases.

QR Promotions Worldwide























QR Promotions Worldwide





03

More Innovative Businesses

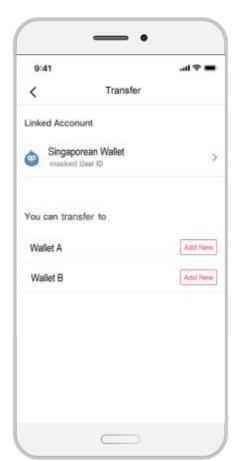
- User Journey: Funds Transfer
- User Journey: Mass Transportation

User Journey: Funds Transfer



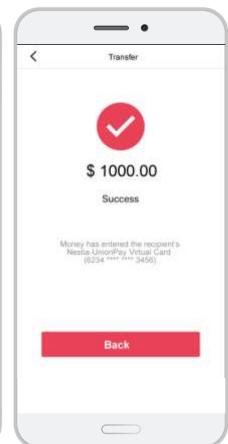
In June 2022, Global payments platform 2C2P announced a partnership with UnionPay, to launch easy2send, an online real-time money remittance service from Thailand to 50 global markets, including China. Customers based in Thailand can easily transfer money in real-time inexpensively and securely to UnionPay Cardholders in popular outbound remittance markets like China, the Philippines, Pakistan, Bangladesh, and Indonesia via easy2send.











- 1 Choose receiver's local wallet account kept on file in the app.
- 2 Enter the amount to be transferred into the app and confirm.
- 3 Authenticate yourself to 4 the app
- Transfer successful. You should contact the receiver to confirm if funds are available on their side.

User Journey: Funds Transfer





User Journey: Mass Transportation



UnionPay has so far enable Transit QRC in Mainland China, Taiwan, Hong Kong and is continously expanding its acceptance network worldwide.





投此 史新二與69 此設備現時狀態: 線上







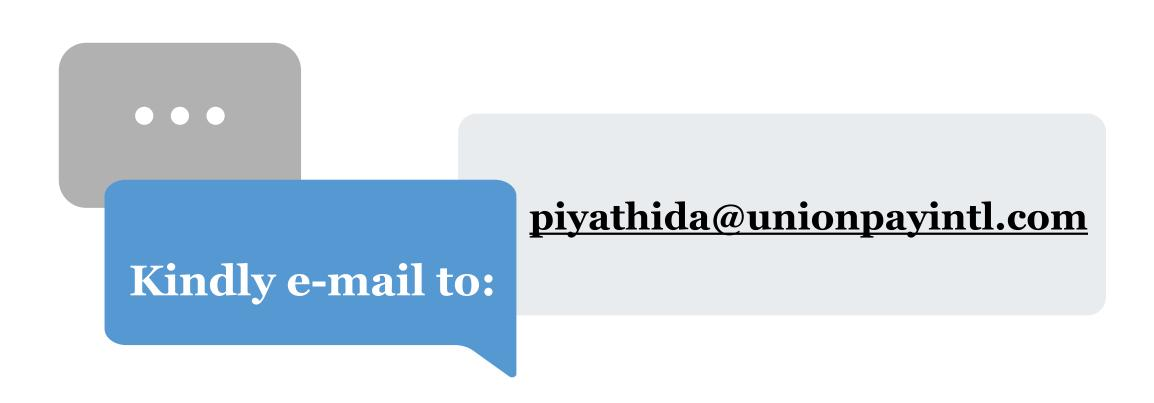


- Enter the service portal from the main sceen of the APP
- Activate the transit QRC service upon first use.
- 3 Perform KYC

4 Get Transit QRC displayed in the APP

For further enquiries...







Thanks

Cooperation

Efficiency

Creativity